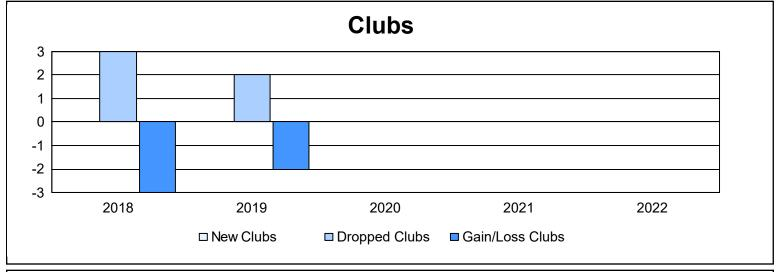
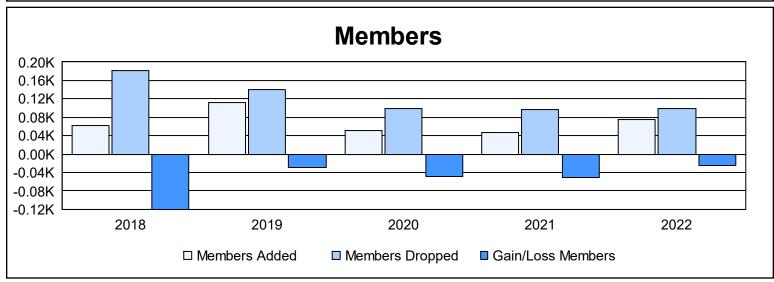
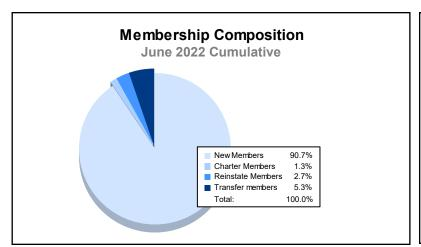
District 1 F

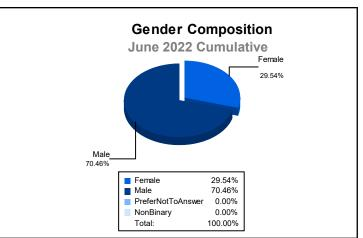
As of June 2022 Cumulative

Year	New Clubs	Dropped Clubs	Gain/ Loss Clubs	New Members	Charter Members	Reinstate Members	Transfer Members	Total Member Added	Total Members Dropped	Gain/ Loss Members
2017-2018	0	3	-3	43	0	10	8	61	181	-120
2018-2019	0	2	-2	77	10	5	19	111	140	-29
2019-2020	0	0	0	43	1	2	6	52	100	-48
2020-2021	0	0	0	35	0	7	4	46	96	-50
2021-2022	0	0	0	68	1	2	4	75	99	-24
Average	0	1	-1	53	2	5	8	69	123	-54









MBR0065 Page 2 of 2 9/12/2022 2:34:12PM